

DAILY BULLION REPORT

11 Feb 2025

- BULLDEX
- GOLD
- SILVER



Kedia Stocks & Commodities Research Pvt. Ltd.







BULLDEX SNAPSHOT

Commodity	Expiry	Open	High	Low	Close	% Change
MCXBULLDEX	24-Feb-25	20375.00	20490.00	20375.00	20462.00	0.65
MCXBULLDEX	26-Mar-25	20505.00	20505.00	20505.00	20505.00	-0.04

BULLION SNAPSHOT

Commodity	Expiry	Open	High	Low	Close	% Change
GOLD	4-Apr-25	85000.00	85950.00	85000.00	85816.00	1.09
GOLD	5-Jun-25	86010.00	86668.00	85994.00	86558.00	1.09
GOLDMINI	5-Mar-25	84690.00	85427.00	84589.00	85308.00	1.10
GOLDMINI	4-Apr-25	85012.00	85874.00	84979.00	85749.00	1.09
SILVER	5-Mar-25	95200.00	96022.00	95000.00	95295.00	-0.04
SILVER	5-May-25	97050.00	97971.00	96962.00	97269.00	-0.03
SILVERMINI	28-Feb-25	95093.00	95830.00	94807.00	95148.00	-1.28
SILVERMINI	30-Apr-25	97169.00	97870.00	96900.00	97214.00	2.13

OPEN INTEREST SNAPSHOT

Commodity	Expiry	% Change	% Oi Change	Oi Status
MCXBULLDEX	24-Feb-25	0.65	2.78	Fresh Buying
MCXBULLDEX	26-Mar-25	-0.04	0.00	Long Liquidation
GOLD	4-Apr-25	1.09	1.35	Fresh Buying
GOLD	5-Jun-25	1.09	2.45	Fresh Buying
GOLDMINI	5-Mar-25	1.10	-0.25	Short Covering
GOLDMINI	4-Apr-25	1.09	9.67	Fresh Buying
SILVER	5-Mar-25	-0.04	-4.62	Long Liquidation
SILVER	5-May-25	-0.03	6.94	Fresh Selling
SILVERMINI	28-Feb-25	-0.04	-1.28	Long Liquidation
SILVERMINI	30-Apr-25	-0.02	2.13	Fresh Selling

INTERNATIONAL BULLION SNAPSHOT

Commodity	Open	High	Low	Close	% Change
Gold \$	2864.08	2918.03	2854.69	2917.90	2.58
Silver \$	31.82	32.35	31.66	32.07	1.12

RATIOS

Ratio	Price	Ratio	Price	Ratio	Price
Gold / Silver Ratio	90.05	Silver / Crudeoil Ratio	15.04	Gold / Copper Ratio	98.94
Gold / Crudeoil Ratio	13.54	Silver / Copper Ratio	109.87	Crudeoil / Copper Ratio	7.31

Disclaimer: https://tinyurl.com/KediaDisclaimer











Page No. 2





Important levels for Jewellery/Bullion Dealers



Booking Price for Sellers	Booking Price for Buyers
86126.00	85506.00
86336.00	85296.00



Booking Price for Sellers	Booking Price for Buyers		
96015.00	94575.00		
96775.00	93815.00		



Booking Price for Sellers	Booking Price for Buyers
87.75	87.39
87.97	87.17



Booking Price for Sellers	Booking Price for Buyers		
2947.00	2921.70		
2959.90	2908.80		



Booking Price for Sellers	Booking Price for Buyers	
32.58	31.76	
32.89	31.45	

Click here for download Kedia Advisory Special Research Reports

















Disclaimer: https://tinyurl.com/KediaDisclaimer







Page No. 3

Technical Snapshot



BUY GOLD APR @ 85700 SL 85500 TGT 86000-86200. MCX

Observations

Gold trading range for the day is 84640-86540.

Gold hitting a fresh record high, driven by safe-haven demand after US President Trump announced new global tariffs.

Further, expectations of looser monetary policy from major central banks are also boosting non-yielding gold.

Investors continued to anticipate two Fed rate cuts in 2024 despite strong labor data, aligning with FOMC projections.

Central bank gold purchases further supported bullion, with the PBoC adding to its reserves for a third consecutive month in January.

OI & Volume



Spread

GOLD JUN-APR	742.00
GOLDMINI APR-MAR	441.00


Trading Levels

Commodity	Expiry	Close	R2	R1	PP	\$1	\$2
GOLD	4-Apr-25	85816.00	86540.00	86180.00	85590.00	85230.00	84640.00
GOLD	5-Jun-25	86558.00	87080.00	86815.00	86405.00	86140.00	85730.00
GOLDMINI	5-Mar-25	85308.00	85945.00	85630.00	85110.00	84795.00	84275.00
GOLDMINI	4-Apr-25	85749.00	86430.00	86090.00	85535.00	85195.00	84640.00
Gold \$		2917.90	2960.34	2939.31	2897.00	2875.97	2833.66

Disclaimer: https://tinyurl.com/KediaDisclaimer











Technical Snapshot



BUY SILVER MAR @ 95000 SL 94500 TGT 95800-96500. MCX

Observations

Silver trading range for the day is 94420-96460.

Silver pared gains on profit booking after prices rose amid escalating trade tensions between the U.S. and China.

LBMA that silver held in London vaults totalled 23,528 metric tons at the end of January, down 8.6% from the previous month.

Traders now await the release of U.S. consumer and producer price inflation figures along with Fed Powell this week.

A Labor Department report showed the U.S. economy added 143,000 jobs in January, compared with a rise of 170,000 expected.

OI & Volume



Spread

SILVER MAY-MAR	1974.00
SILVERMINI APR-FEB	2066.00

Trading Levels

Commodity	Expiry	Close	R2	R1	PP	\$1	\$2
SILVER	5-Mar-25	95295.00	96460.00	95880.00	95440.00	94860.00	94420.00
SILVER	5-May-25	97269.00	98410.00	97840.00	97400.00	96830.00	96390.00
SILVERMINI	28-Feb-25	95148.00	96285.00	95715.00	95260.00	94690.00	94235.00
SILVERMINI	30-Apr-25	97214.00	98300.00	97760.00	97330.00	96790.00	96360.00
Silver \$		32.07	32.72	32.40	32.03	31.71	31.34

Disclaimer: https://tinyurl.com/KediaDisclaimer











Gold hitting a fresh record high, driven by safe-haven demand after US President Donald Trump announced new global tariffs on all steel and aluminum imports, escalating trade war fears. The move adds to existing metal duties as part of his trade policy overhaul. Meanwhile, expectations of looser monetary policy from major central banks are also boosting non-yielding gold.

Asia Gold – High prices stifle gold demand in top hubs - Indian gold demand was negligible as record high prices deterred buyers, while demand in top consumer China remained subdued as it returned from the Lunar New Year holidays. Indian dealers offered a discount of up to \$31 an ounce over official domestic prices versus last week's \$35 an ounce discount. Global bullion banks are flying gold into the United States to capitalize on the unusually high premium that U.S. gold futures are enjoying over spot prices. In China, gold was offered at a discount of \$7-\$10 per ounce over spot prices. In Japan, bullion was sold between a discount of \$3 to a premium of \$1. The World Gold Council said that gold jewellery demand fell 11% in 2024 and expects it to remain under pressure this year due to high prices.

Gold demand up 1% in 2024, to remain supported by economic uncertainty, World Gold Council says - Global gold demand including over-the-counter (OTC) trading rose by 1% to a record high of 4,974.5 metric tons in 2024 as investment increased, the World Gold Council (WGC) said, adding that central banks sped up buying in the fourth quarter. Central banks, a major source of gold demand, bought more than 1,000 tons of the metal for the third year in a row in 2024. The National Bank of Poland was the largest such buyer, adding 90 tons to its reserves, the WGC, an industry body whose members are global gold miners, said in a quarterly report. In the final quarter of 2024, when Trump won the U.S. election, buying by central banks accelerated by 54% year on year to 333 tons, the WGC calculated, based on reported purchases and an estimate of unreported buying. Last year's investment demand for gold rose 25% to a four-year high of 1,180 tons, mainly because outflows from physically-backed gold exchange-traded funds (ETFs) dried up for the first time in four years.


China's 2024 gold consumption slumps 9.58% y/y as high prices cut demand - China's gold consumption in 2024 slumped 9.58% on the year to 985.31 metric tons, data from the China Gold Association showed, as high gold prices curtailed jewellery demand. Gold jewellery buying, which accounts for half of the total, plunged 24.7% to 532.02 tons, according to the data. Meanwhile, purchases of gold bars and coins, which typically reflect safe-haven demand, jumped 24.5% over the year to 373.13 tons, the association said. In 2024, China's gold output from domestically produced raw materials climbed by 0.56% to 377.24 tons, association data showed. Output of gold from imported raw materials increased 8.83% for the year to 156.86 tons, bringing China's total gold output last year to 534.11 tons, an annual increase of 2.85%.

China's central bank adds more gold to its reserves in December - China's central bank added gold to its reserves in December for a second straight month, following a resumption in November after a six-month hiatus, official data by the People's Bank of China (PBOC) showed. China's gold reserves stood at 73.29 million fine troy ounces at the end of December from 72.96 million troy ounces a month earlier. The value of China's gold reserves declined to \$191.34 billion at the end of last month from \$193.43 billion at the end of November. The PBOC paused its 18-month gold buying spree in May 2024, which had taken a toll on Chinese investor demand. The bank's decision to resume purchases could boost Chinese investor demand.

Disclaimer: https://tinyurl.com/KediaDisclaimer

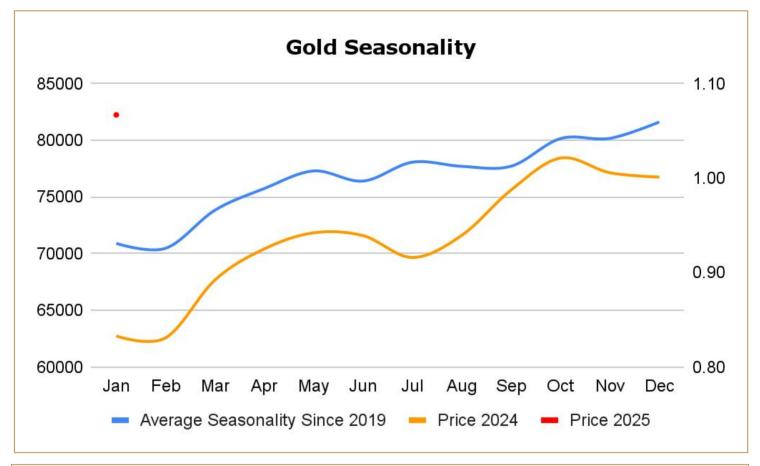
kediaadvisory.com













Disclaimer: https://tinyurl.com/KediaDisclaimer







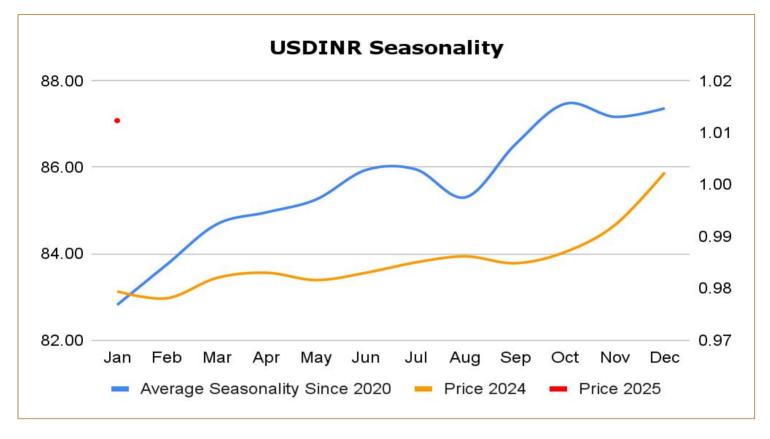




USDINR Seasonality & Economical Data

11 Feb 2025





Weekly Economic Data

Date	Curr.	Data
Feb 10	EUR	Sentix Investor Confidence
Feb 11	USD	NFIB Small Business Index
Feb 11	USD	FOMC Member Hammack Speaks
Feb 11	USD	Fed Chair Powell Testifies
Feb 12	EUR	Italian Industrial Production m/m
Feb 12	USD	Core CPI m/m
Feb 12	USD	CPI m/m
Feb 12	USD	CPI y/y
Feb 12	USD	Fed Chair Powell Testifies
Feb 12	USD	Crude Oil Inventories
Feb 12	EUR	German Buba Nagel Speaks
Feb 12	USD	FOMC Member Bostic Speaks
Feb 12	USD	10-y Bond Auction

Date	Curr.	Data
Feb 13	EUR	ECB Economic Bulletin
Feb 13	EUR	Industrial Production m/m
Feb 13	USD	Core PPI m/m
Feb 13	USD	PPI m/m
Feb 13	USD	Unemployment Claims
Feb 13	USD	Natural Gas Storage
Feb 13	EUR	German Buba Nagel Speaks
Feb 14	EUR	Flash Employment Change q/q
Feb 14	EUR	Flash GDP q/q
Feb 14	USD	Core Retail Sales m/m
Feb 14	USD	Retail Sales m/m
Feb 14	USD	Import Prices m/m
Feb 14	USD	Capacity Utilization Rate

Disclaimer: https://tinyurl.com/KediaDisclaimer

kediaadvisory.com









This Report is prepared and distributed by Kedia Stocks & Commodities Research Pvt Ltd. Our SEBI REGISTRATION NUMBER - INH000006156. for information purposes only. The recommendations, if any, made herein are expressions of views and/or opinions and should not be deemed or construed to be neither advice for the purpose of purchase or sale through KSCRPL nor any solicitation or offering of any investment /trading opportunity. These information/opinions/ views are not meant to serve as a professional investment guide for the readers. No action is solicited based upon the information provided herein. Recipients of this Report should rely on information/data arising out of their own investigations. Readers are advised to seek independent professional advice and arrive at an informed trading/investment decision before executing any trades or making any investments. This Report has been prepared on the basis of publicly available information, internally developed data and other sources believed by KSCRPL to be reliable. KSCRPL or its directors, employees, affiliates or representatives do not assume any responsibility for or warrant the accuracy, completeness, adequacy and reliability of such information/opinions/ views. While due care has been taken to ensure that the disclosures and opinions given are fair and reasonable, none of the directors, employees, affiliates or representatives of KSCRPL shall be liable for any direct, indirect, special, incidental, consequential, punitive or exemplary damages, including lost profits arising in any way whatsoever from the information/opinions/views contained in this Report. The possession, circulation and/or distribution of this Report may be restricted or regulated in certain jurisdictions by appropriate laws. No action has been or will be taken by KSCRPL in any jurisdiction (other than India), where any action for such purpose (s) is required. Accordingly, this Report shall not be possessed, circulated and/ or distributed in any such country or jurisdiction unless such action is in compliance with all applicable laws and regulations of such country or jurisdiction. KSCRPL requires such a recipient to inform himself about and to observe any restrictions at his own expense, without any liability to KSCRPL. Any dispute arising out of this Report shall be subject to the exclusive jurisdiction of the Courts in India.



KEDIA STOCKS & COMMODITIES RESEARCH PVT LTD

Mumbai, India

SEBI REGISTRATION NUMBER - INHO00006156

For more details, please contact: +91 93234 06035 / 96195 51022

Email: info@kediaadvisory.com

Regd.Off.: 1, 2, 3 & 4, 1st Floor, Tulip Bldg, Flower Valley Complex, Khadakpada Circle, Kalyan-(W), Mumbai-421301